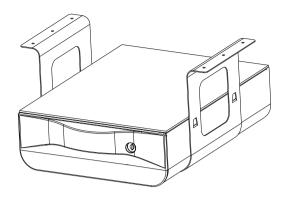
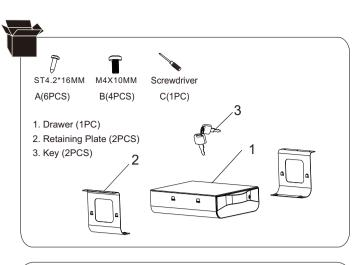


Item No.: SPB-121

Locking Under-Desk Drawer Installation guide







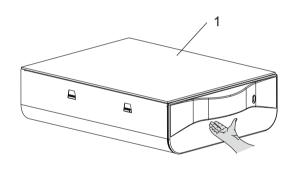


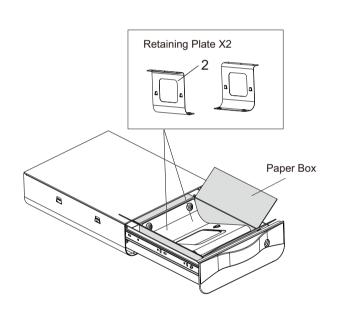




STEP1

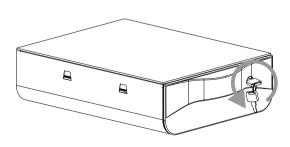
Open the drawer and then take out retaining plates



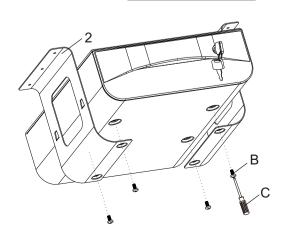


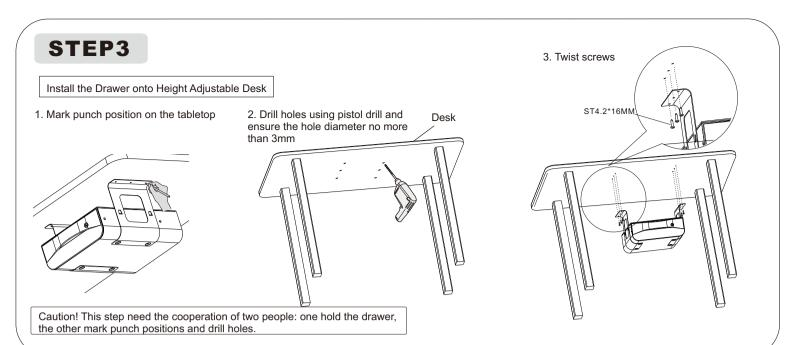
STEP2

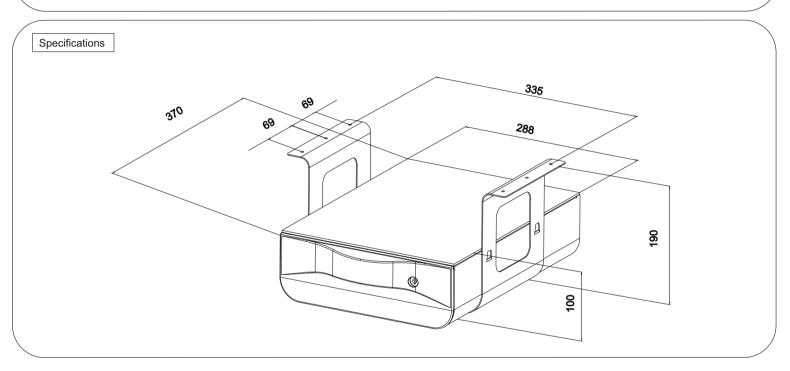
Fix the Retaining Plates



Close the drawer and then rotate the key 90 degree counterclockwise to lock the drawer.







A CAUTION

This product contains some small parts, which if swallowed, there will be a risk of suffocation. Please keep these small parts away from children

- Make sure you have read the instructions before installation and fully understand how to install. If you do not understand any of the installation steps, please contact a professional installer.
- When installing, please be sure to wear safety clothes and use matching tools. At least two people are needed to complete the installation. Not wearing safety clothes may cause human damage, serious injury or death.

 Note: this product is for indoor use only. It may cause product damage or personal injury if used outdoors.

vote. this product is for mason use only. It may easily product damage or personal injury it used outdoors

Made in ChRL for **DMTrade Mikołaj Tomaszewski** Wiśniowa 36, 64-000 Kościan, Poland

NIP: PL6981681757 email: sklep@dmtrade.pl phone #1: +48 661 082 052 phone #2: +48 726 082 052

www.ergoline.spacetronik.eu