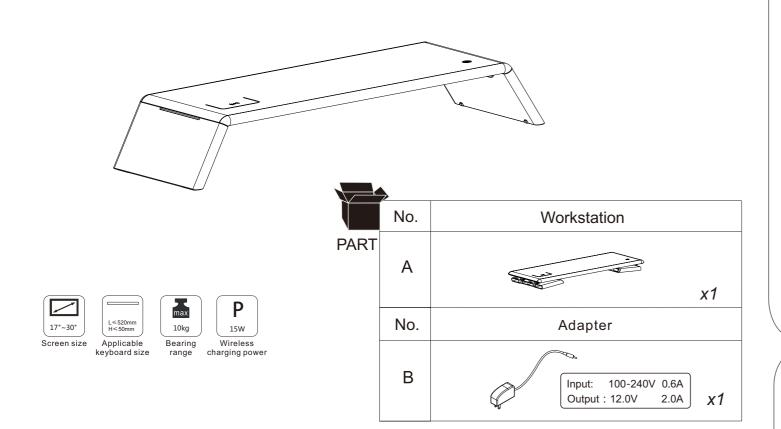

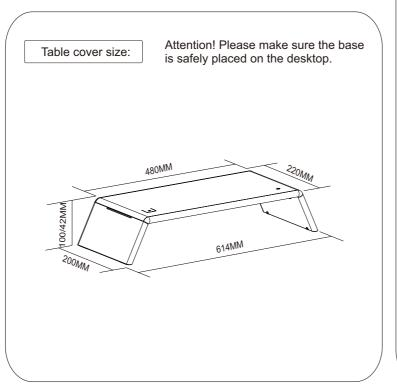
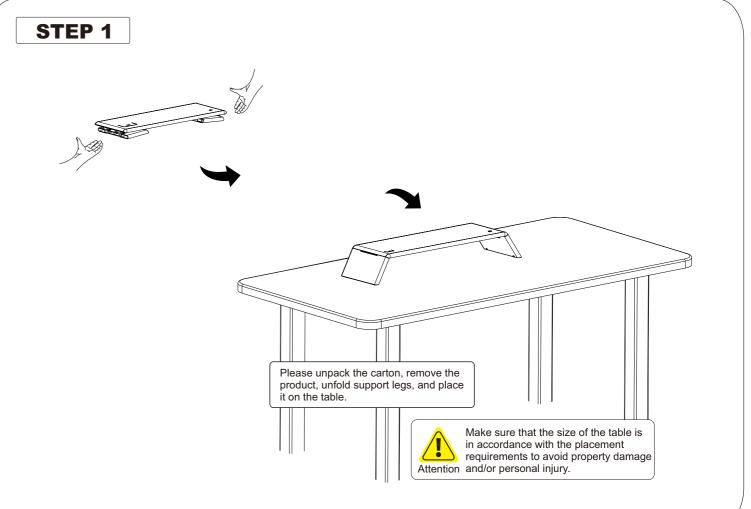
Item No. : SPP-104
Desktop Workstation

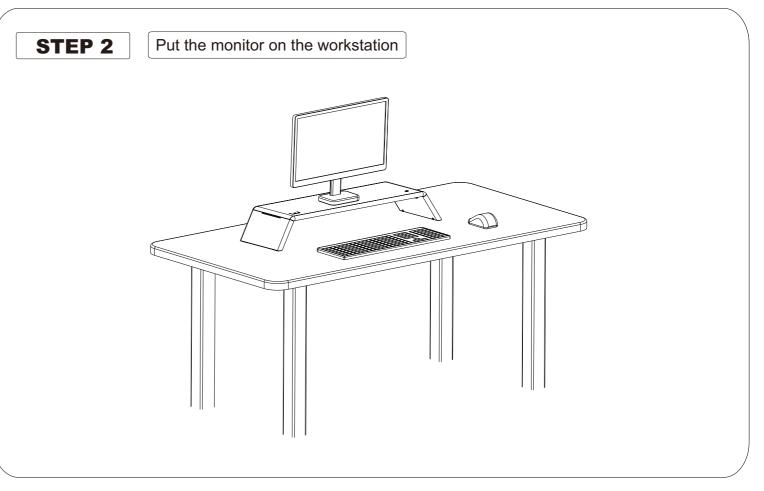


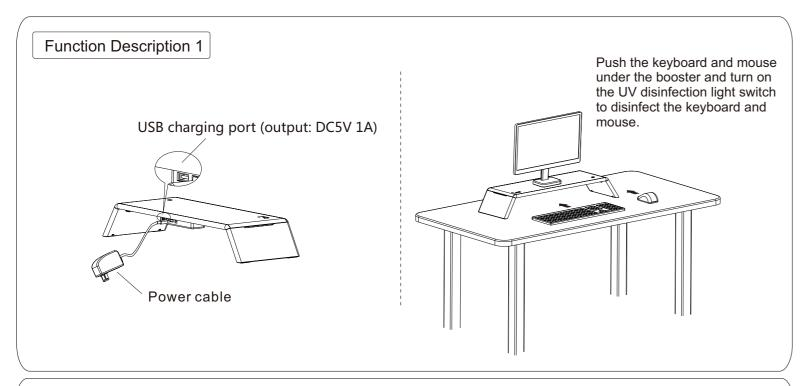


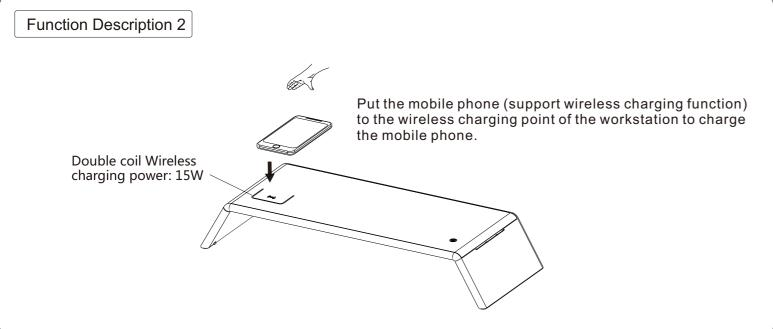










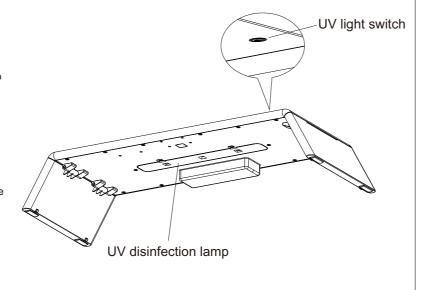


UV sterilization lamp function description

- 1. After pressing the UV light switch 15S, the UV disinfection light is turned on.
- 2. The UV sterilization lamp will automatically turn off after 10
- 3. When the product is turned up or tilted, the UV disinfection lamp is automatically turned off; When the product is placed horizontally, the UV sterilization lamp can be used normally.

UV disinfection lamp precautions

- 1. When the UV disinfection lamp is turned on, please keep the distance of 0.5M or more with the product. Otherwise, it may cause damage to your eyes or skin.
- 2. Do not turn on the UV light on a transparent or reflective
- 3. Do not flip and move the product while the UV lamp is on.4. Children are prohibited from accessing and using UV sterilization lamps.



Directives EMC (2014/30/UE), LVD (2014/35/UE), RoHS (2011/65/UE,+ 2015/863/UE).

Made in ChRL for DMTrade Mikołaj Tomaszewski Wiśniowa 36, 64-000 Kościan, Poland

NIP: PL6981681757 email: sklep@dmtrade.pl phone #1: +48 661 082 052 phone #2: +48 726 082 052

www.ergoline.spacetronik.eu